

How Immigrant Businesses Can Bring New Vitality to Downtown Retail Districts

@DVRPC #SOSroundtable #GlobalPhilly15

GL\$BAL S PHILLY

http://globalphiladelphia.org/

September 15th -November 15th, 2015


> @GlobalPhillyTM #GlobalPhilly15



The 9-County DVRPC Region



Metropolitan Planning Organization




Long Range Plan

- Connections 2040—
 The Regional Plan for a Sustainable
 Future
- land use and transportation plan
- provides a vision of the region's future through 2040
- serves as blueprint for future transportation facilities & services

http://www.dvrpc.org/LongRangePlan/

Metropolitan Planning Organization



4 Key Strategies

- Manage Growth and Protect the Environment
- Create Livable Communities
- Build the Economy
- Establish a Modern, Multimodal
 Transportation System

December 9th

January 20th



DVRPC DVRPC 5500 Anniversary Celebration Dur Region, My Home

Grantwriting



Immigration in Greater Philadelphia

Presented by Christina Arlt and Emily Costello

Planners, Office of Smart Growth

@DVRPC

www.dvrpc.org



Presentation Outline

- Why is immigration important to our region?
- How many immigrants are there?
- Where are they from?
- When did they get to the United States?
- What are their socioeconomic characteristics?
- What can communities do to attract more immigrants?

Definitions

С	iti	Z	e	r	۱
С	iti	Z	e	r	۱

Non-citizen

Born in US, Puerto Rico, U.S. Island Areas, or born abroad to U.S. citizen parent	Native-born		
Not born in US	Foreign-born; Naturalized citizen	Foreign-born; Not a U.S. Citizen	

Immigrants are Important

Immigration Task Force

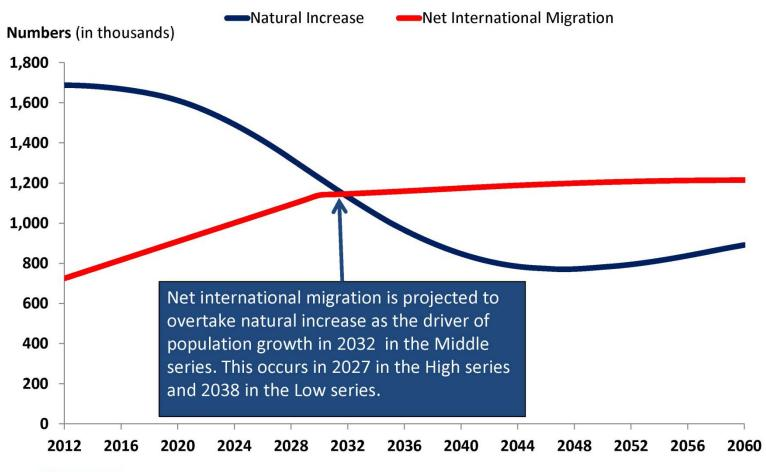
Immigration: America's Demographic Edge

Staff Paper | January 2014

"Immigration serves [America] as an essential power asset."



Immigrants are Important





U.S. Department of Commerce Economics and Statistics Administration U.S. CENSUS BUREAU Source: U.S. Census Bureau, 2012 National Projections.

Immigrants are Important

IMMIGRANT SMALL BUSINESS OWNERS

A SIGNIFICANT AND GROWING PART OF THE ECONOMY

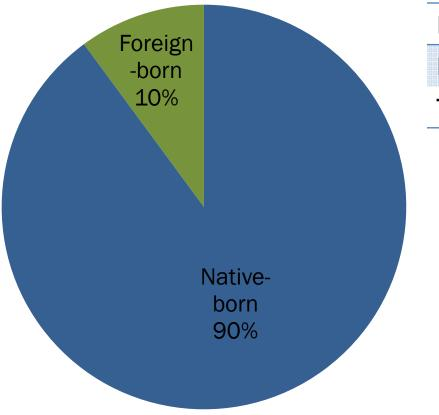
A REPORT FROM THE FISCAL POLICY INSTITUTE'S IMMIGRATION RESEARCH INITIATIVE

WWW.FISCALPOLICY.ORG

JUNE, 2012

"Immigrant-owned small businesses generated an estimated \$775 billion in annual receipts and employed an estimated 4.7 million people."

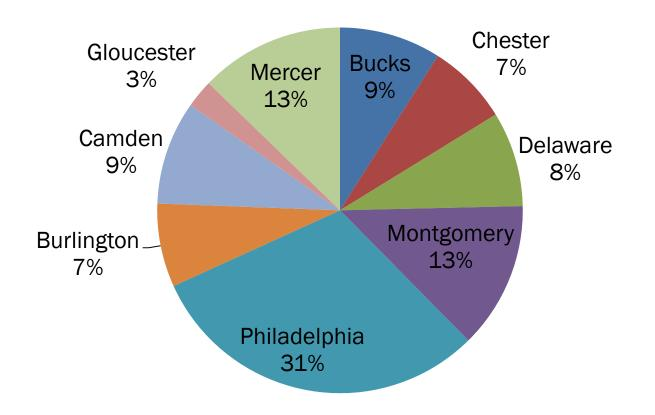
How Many Foreign-born Are There In Greater Philadelphia?



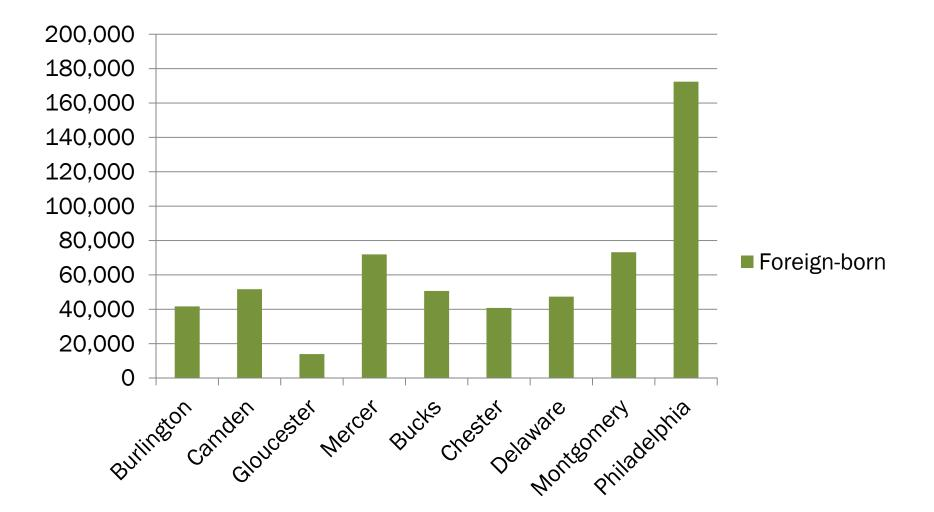
Foreign-born	563,603		
Native-born	5,012,845		
Total Population	5,576,448		

Where do Greater Philadelphia's Foreign-born Live?

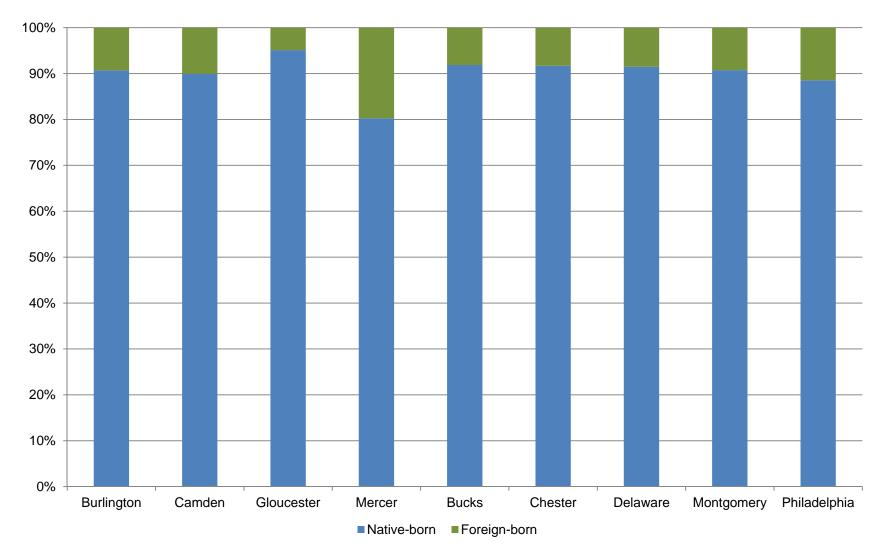
Foreign-born by County



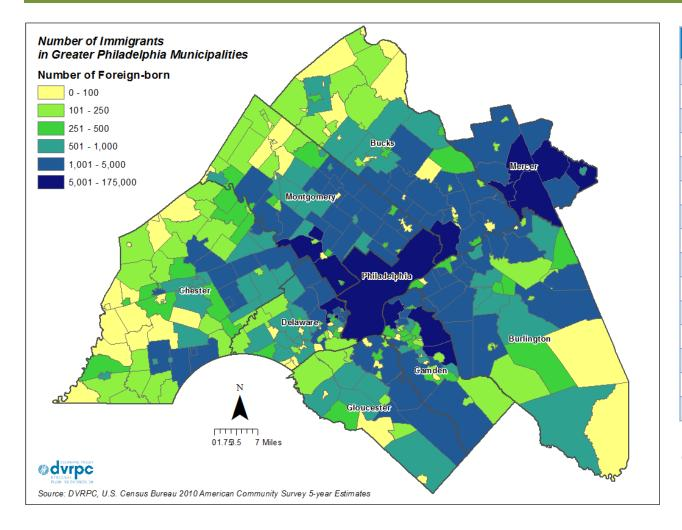
Number of Foreign-born by County



Percentage Native-Born and Foreignborn by County



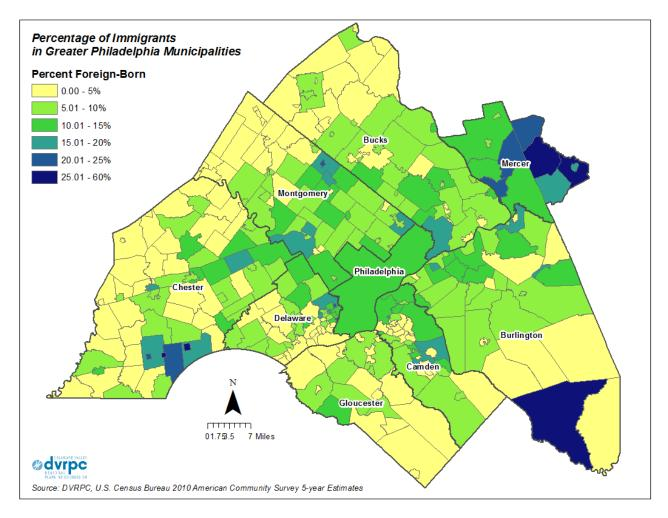
Number of Foreign-born



Municipalities with Highest Number of Immigrants **Philadelphia City Trenton City Upper Darby Township Hamilton Township Cherry Hill Township** West Windsor Township **Camden City Bensalem Township** East Windsor Township Lawrence Township Lower Merion Township Princeton Norristown Borough **Voorhees Township Abington Township**

U.S. Census Bureau 2013 American Communities Survey 5-year Estimates

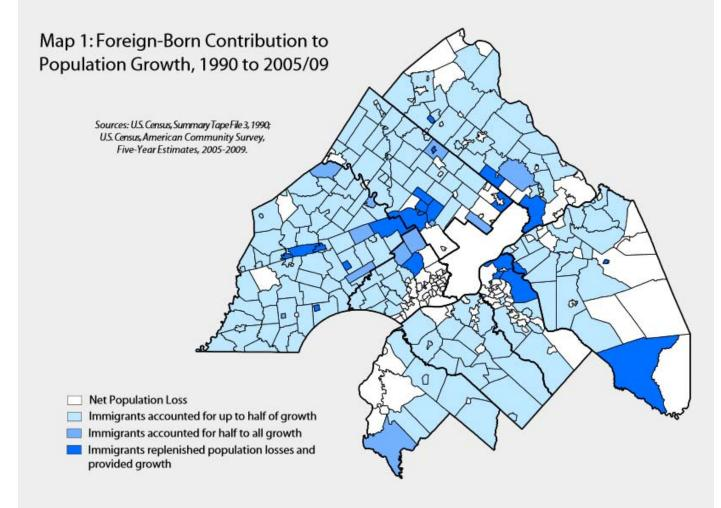
Percentage of Foreign-born



Municipalities with Highest Percentage of Immigrants Millbourne Borough Avondale Borough West Windsor Township Kennett Square Borough **East Windsor Township Colwyn Borough Hatfield Borough Hightstown Borough** Lawrence Township Princeton **Trenton City** Woodlynne Borough Wrightstown Borough **New Garden Township** East Lansdowne Borough U.S. Census Bureau 2013 American

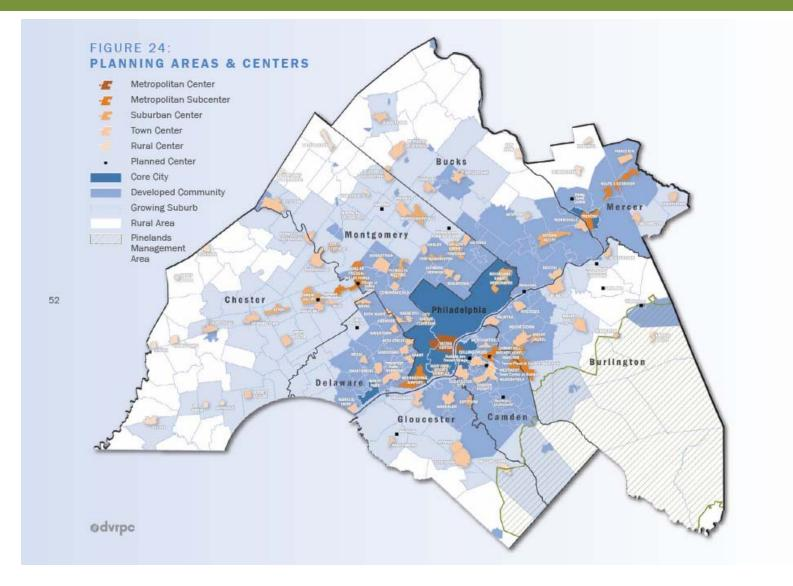
Communities Survey 5-year Estimates

Foreign-born Contribution to Population Growth



Source: Metropolitan Philadelphia Indicators Project (http://mpip.temple.edu/mpip/documents/Foreign_Population_Policy_Brief_final.pdf)

Foreign-born by 2040 Planning Area



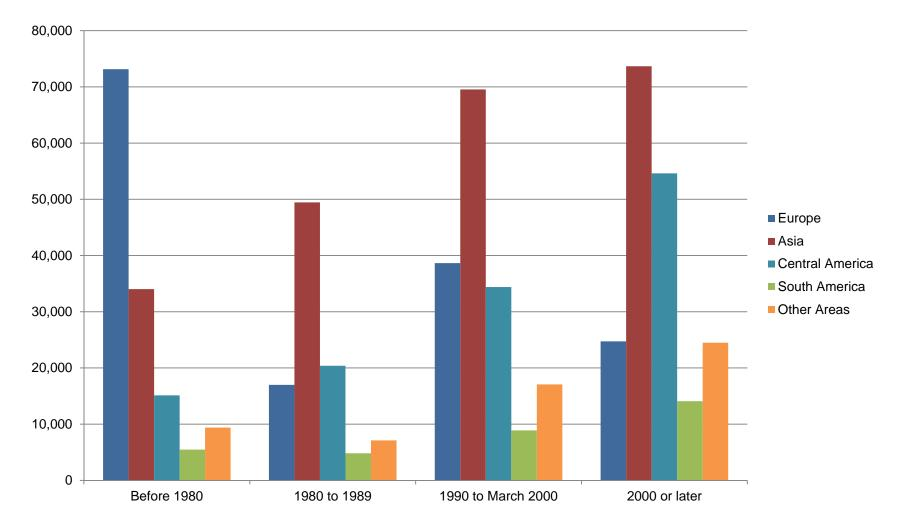
Immigrants by 2040 Planning Area

2035 Planning Area	Total # of Municipalities	Total Population	Total # of Foreign-born	% of Total Population in Planning Area Who Are Foreign-born	% of Foreign- born Living in Planning Area
Core City	4	1,702,642	204,293	12.0%	36.2%
Developed Community	199	2,446,810	246,599	10.1%	43.8%
Growing Suburb	90	1,106,471	96,194	8.7%	17.1%
Rural Area	60	320,525	16,517	5.2%	2.9%
TOTAL	353	5,576,448	563,603		

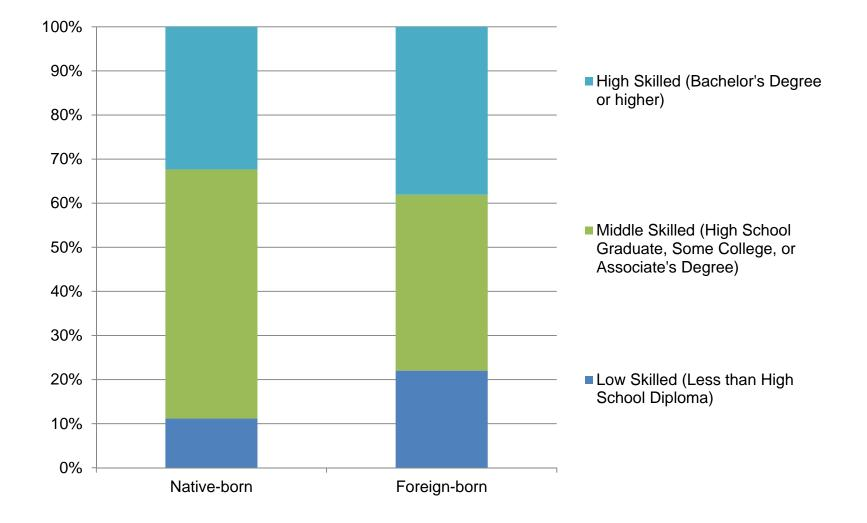
Where are Greater Philadelphia's Foreign-born From?



Year of Entry by Place of Birth in Greater Philadelphia



Education

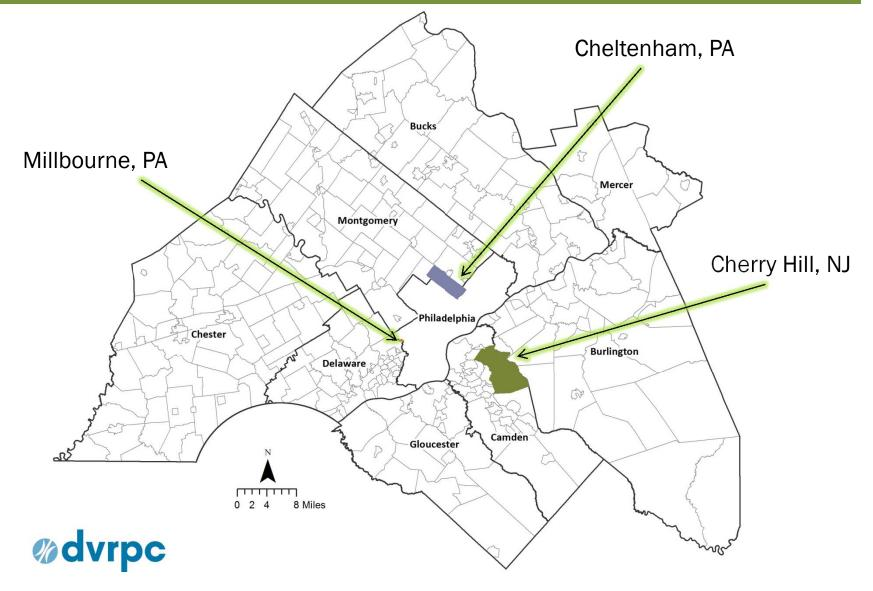


Trends

Greater Philadelphia's foreign-born population is:

- fast growing
- extremely diverse
- not just a city phenomenon

Interviews with Immigrant Business Owners



Interviews with Immigrant Business Owners

- Why did they come to the United States?
- Why did they choose a particular municipality?
- How was the process of starting a business?
- What do they think immigrants contribute most to a community?
- What can municipalities do to attract more immigrants/immigrant business owners?


Why Did They Come to the U.S.?



Why Did They Choose a Particular Municipality?



How Was the Process of Starting a Business?



How Did You Overcome the Language Barrier?



How Did You Secure Financing?



What is Your Biggest Contribution to a Community?



Provide/Support Language Education (ESL)

Provide Strong Public Schools

Provide Access to Affordable, Quality Childcare Programs

Attract Jobs That Pay a Living Wage

Ensure that Neighborhoods are Safe and Clean

Have an Up-To-Date Retail District Plan

Provide Access to Required Training

Promote Existing Assistance Programs

Provide Business Start-Up Funding and/or Favorable Business Tax Laws

Be Welcoming!

Thank you for your attention!



Christina Arlt (carlt@dvrpc.org) and Emily Costello (costello@dvrpc.org)