

Process and Energy Audits at Water and Wastewater Facilities

Thomas Devine, CAP, CEM, LEED AP | April 25 2012



Presentation Outline

- Types of Audits
- Benchmarking
- Submetering
- Data Collection/Information Gathering
- Typical Energy Saving Measures
- Renewable Energy
- Measurement and Verification
- Funding





When should you conduct an energy audit?

Before a Major Upgrade

- Anytime
- Before a Major Upgrade
- If Funding becomes available
- After conducting a benchmarking analysis that results in a poor score



Types of Energy Audits



Walk Through Audits (Level I)

DURATION: Walk through of the facility (1-2 hours)

- **PRODUCT:** Suggestions for low cost improvements to lights / HVAC few if any calculations and/or quantified payback projections.
- **RESULTS:** Quick payback projects that take advantage of utility rebates. Identify potential energy saving items that would require additional analysis.
- **COSTS:** Very low cost, sometimes free.



Energy Survey and Analysis (Level II)

DURATION: Several hours on site, plus time to review energy bills, etc.

PRODUCT: Suggestions for low cost improvements to lights / HVAC and equipment upgrades in existing processes (VFDs, Premium Efficient Motors). Calculations of energy savings and rough estimates of upgrade costs to determine simple payback period.

RESULTS: Quick payback projects that take advantage of utility rebates.

COSTS: \$10K - \$20k, depends on size of facility, scope to be analyzed.



Process Energy Audit (Level III)

- **DURATION:** One or more days on site, time to analyze energy bills, develop pump curves, and possibly several weeks of data gathering and review
- **PRODUCT:** Energy use of existing processes compared to alternative processes
 - » Potential Design Modifications
 - » Optimization of process controls
- **RESULTS:** Detailed operational and process suggestions with both long and short term paybacks, some capital intensive projects that may require outside funding sources. Most likely to result in significant savings.
- **COSTS:** \$10K \$100K depending on size of facility and scope of work.



Benchmarking



Difference Between Benchmarking and Trending?





Process and Energy Audits at Water and Wastewater Facilities


Energy Benchmarking





Benchmarking Tool







Process and Energy Audits at Water and Wastewater Facilities

Energy Benchmarking

- Banks / Financial Institutions
- Courthouses
- Hospitals
- Hotels
- K-12 Schools
- Medical Offices
- Offices
- Dormitories
- Retail Stores
- Supermarkets
- Warehouses



Benchmarking Tool Inputs

- Electricity (kWhs)
- Natural Gas (therms)
- Fuel Oil #2 (gallons)
- Propane (gallons)



Benchmarking Tool Inputs

- Design Daily Influent Flow (mgd)
- Average Daily Influent Flow (mgd)
- Average Influent BOD (mg/L)
- Average Effluent BOD (mg/L)
- Does your plant have a fixed-film or trickling filtration process? (yes =1 or no = 0)
- Does your treatment include nutrient removal? (yes = 1 or no = 0)



Benchmarking Scores

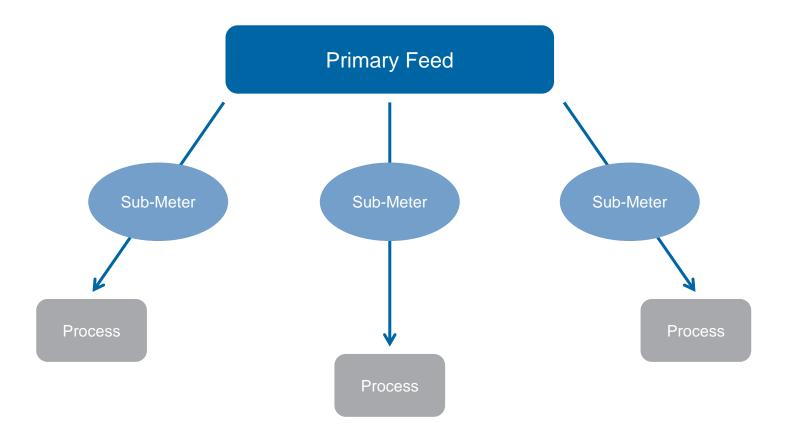
- >75 Great job
- 65 -75 Energy Saving Opportunities exist, may require significant investment
- <65 Energy Savings Opportunities exist! Many at no or low costs with quick payback periods



Submetering



Submetering



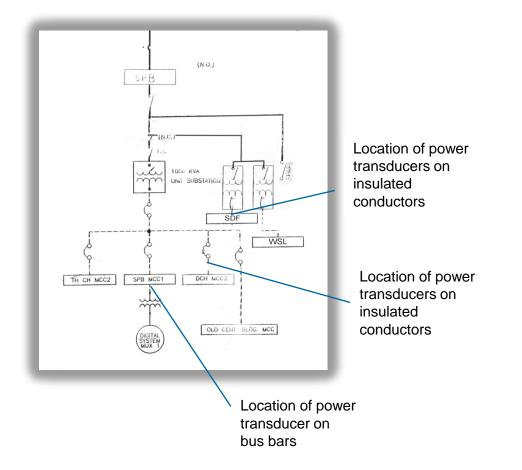


Developing a submetering plan

- How many submeters are required?
- How can we electrically isolate equipment/ processes for metering?
- How long should the sampling interval be?
- How will data be collected? Data loggers vs. existing SCADA.
- How often should data be collected?
- Temporary or Permanent?



Submeter locations



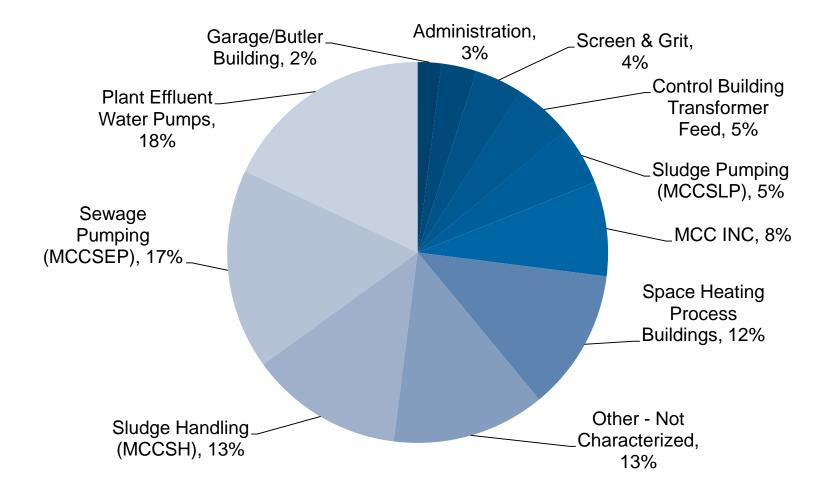


Submeter locations





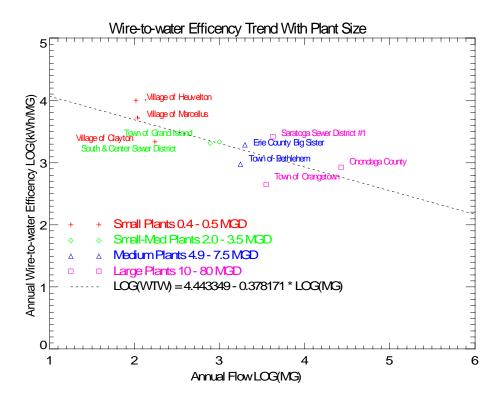
Energy Breakdown Example





Wire to Water

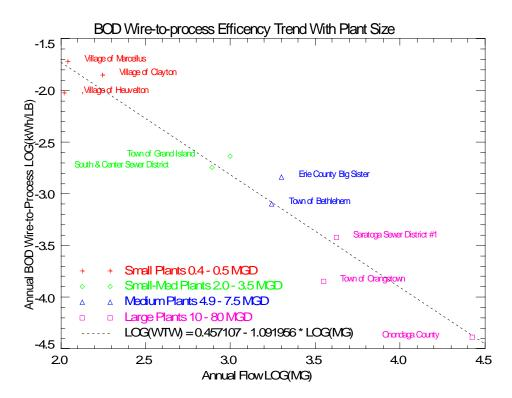
Correlate energy use with flow





Wire to Process

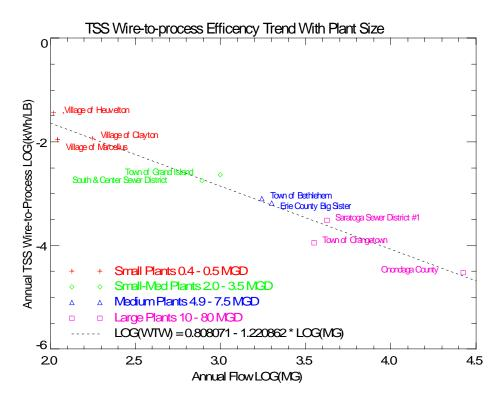
Correlate energy use with BOD removal





Wire to Process

Correlate energy use with TSS





Data Collection and Information Gathering



Data Collection and Information Gathering

- As-Built/Record Drawings
- Original Basis of Design Reports
- Operation & Maintenance Manuals
- 2 Years of Energy Bills
- Equipment Maintenance History







Data Collection and Information Gathering

- Meetings/interviews with plant operators/staff.
- Establish acceptable payback period.
- Review of historical energy costs, usage, demand, and rate structure.
- "Walkthrough" the SCADA system or process flow diagram.
- Thorough site inspection and review of existing equipment, processes, and operation philosophy.
- Consider energy impacts of recent or planned upgrades.





Savings Calculations

- Develop Energy Saving Alternatives
- Evaluation Summary of Advantages and Disadvantages
- Installation Costs
- Operation and Maintenance Costs
- Energy Savings (kwh, kw, \$)
- Simple Payback Period (also determine go/no-go payback period levels)





Typical Energy Saving Measures



Typical Energy Saving Measures

- Variable Frequency Drives \ Pumping System Optimization
- Energy Monitoring Systems
- Aeration System Optimization
- Anaerobic Digestion
- Solids Handling
- Opportunities for Recycling (i.e., waste heat recovery)
- Cogeneration
- Peak Load Reduction
- Conservation and Training





Typical Energy Saving Measures

- Lighting Systems
- Building Envelope and Insulation Systems
- Utility Rate Structures
- Heating Controls
- Alternative Fuels
- Operation and Maintenance Procedures
- Equipment Replacement
- Energy Efficient Motors





Renewable Energy



Renewable Energy

- Understand Utility Interconnection Requirements
- Understand Utility Rate Structures
- May Not Pass Payback Period Test Without Grant Incentives





Renewable Energy Options

Biogas

- From Anaerobic Digesters
- Combined Heat and Power Generation
- Use of Biogas for Heating

Hydropower

- Turbine on the Influent or Effluent
- Feasible for High Elevation Drops, On-Site Use of Electricity

Influent/Effluent Thermal Exchange







Renewable Energy Options

Solar or Photo Voltaic (PV)

• Need Large Space: Big Tank or Building Roof

Wind

- Need Large Space
- Esthetic/Community Concerns





Measurement and Verification



International Performance Measurement and Verification Protocol (IPMVP)

- A Partially Measured Retrofit Isolation
- B Retrofit Isolation
- C Whole Facility
- D Calibrated Simulation







Questions?